



# MANUNET as a valuable tool for supporting the competitivity of the European manufacturing industry

Xabier de Maidagan (INNOBASQUE)

MANUNET Coordinator

Florence, 23<sup>rd</sup> April 2009





# What is happening to European Manufacturing?

34 MILLION PEOPLE

1500 BILLION € ADDED VALUE

230.000 ENTERPRISES>20
EMPLOYEES

Manufacturing is the dominant sector of the European economy. Since each job in manufacturing is linked to two additional jobs in high quality services, furthermore, it also exerts a strong technology pull on research and innovation — so the EU depends strongly on the dynamism of its manufacturing industry! Putting knowledge and innovation at the heart of European growth is therefore a must.

Heinrich FLEGEL
DaimlerChrysler, Chairman of
Manufuture High Level Group





#### What is MANUNET





"MANUNET is an intergovernmental cooperation between 20 Regions and 7 Countries, with the European Commission itself devoted to provide European SMEs with joint calls for collaborative R+D+i in the key area of Manufacturing."

#### MANUNET is an ERANET/FP6

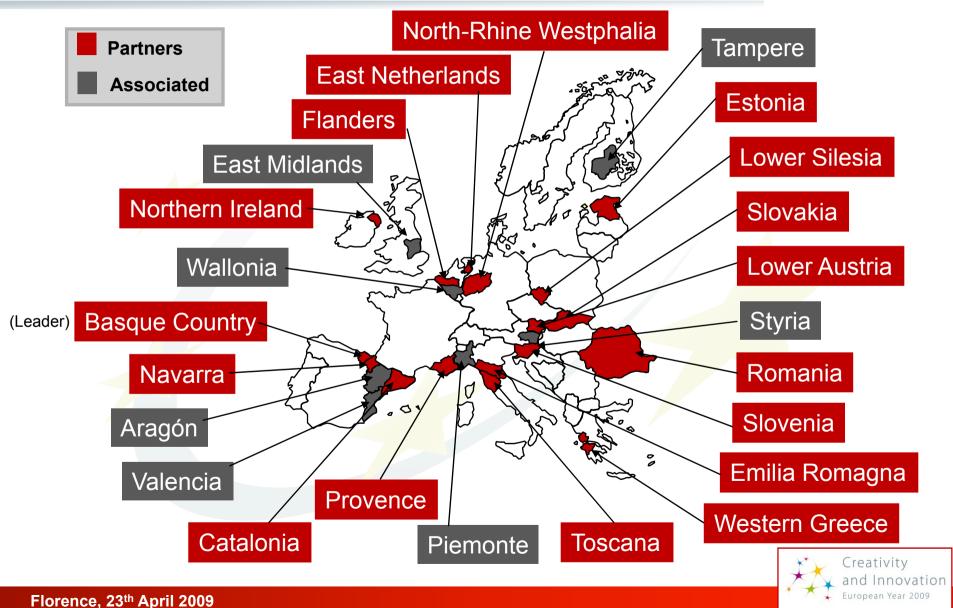
- dealing with intergovernment-agencies work
- ❖ launching joint calls for SMEs
- focused in Manufacturing

It is a regional leadership with national integration



# **MANUNET** members (2006)















#### The regional factor in MANUNET

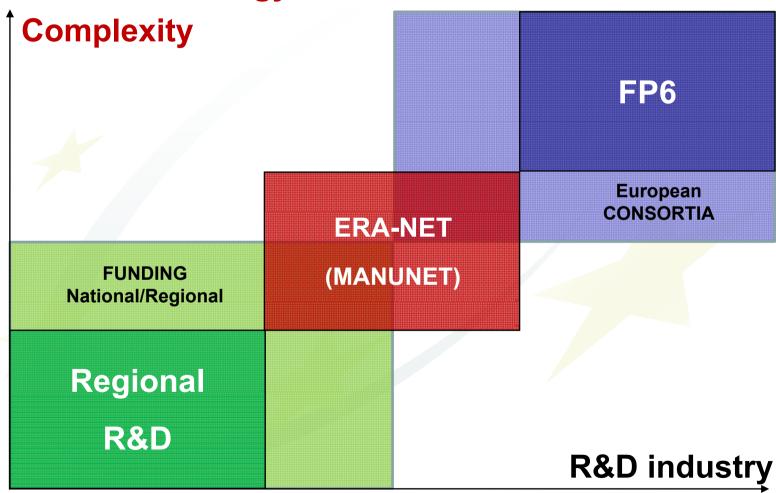
- ✓ Concentration of industrial poles by sector
- ✓ Clear and strong priorities
- ✓ Knowledge on individual SMEs and people
- √ Capability to mobilize

- Difficulty to find partners, outside "natural" value chains
- Variety of programmes





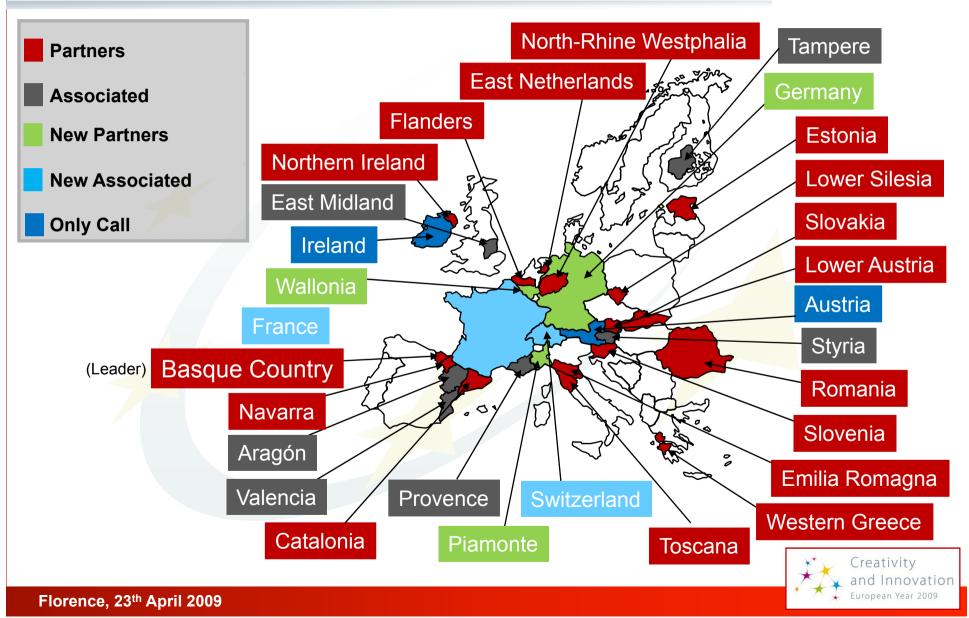
# **Consortium/Technology**





# **MANUNET** members (2009)





### **Key Facts**



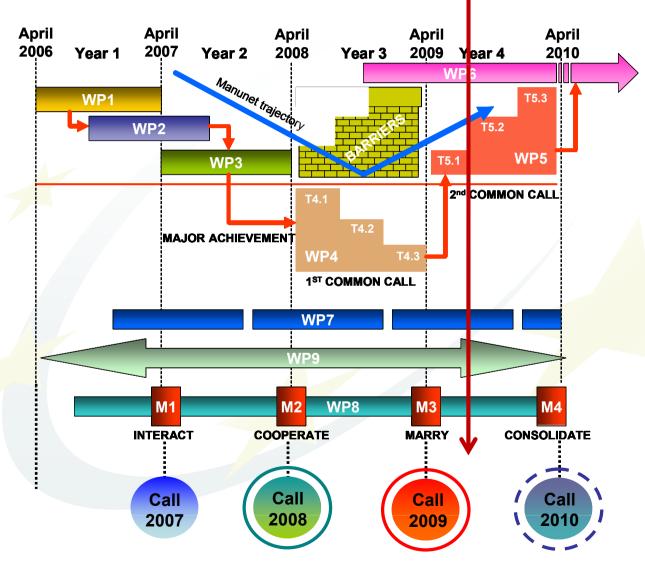
#### **MARKET IMPACT**

- > 2 SMEs from two different 2 Countries
- > 20th March: Deadline for the submission of pre-proposals
  - Pre-proposal: 10 pages in English
- > 22<sup>nd</sup> June: Deadline for the submission of full proposals
  - Full proposal: 20 pages in English
  - On-line submission
- LOCAL RULES APPLY!!



#### **MANUNET** time chart



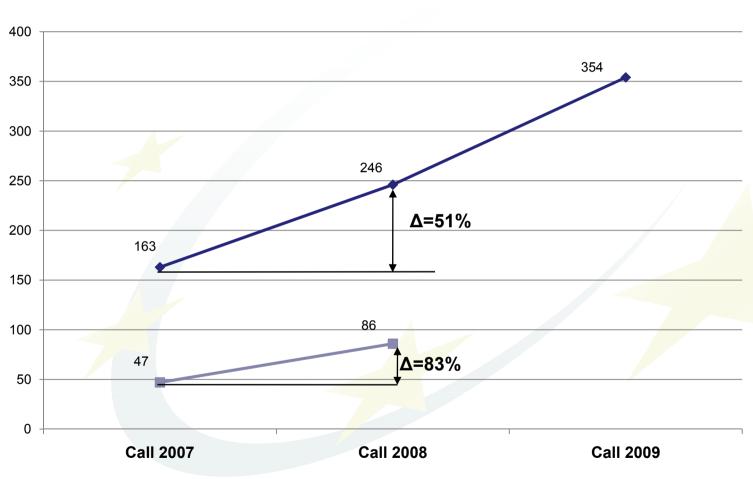


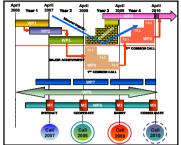


#### **MANUNET Calls** 31% 32% **Call 2007 Call 2008 Call 2009** Nr. of pre-proposals Nr. of full proposals Nr. of recommended projects

# **MANUNET Calls: SME participation**







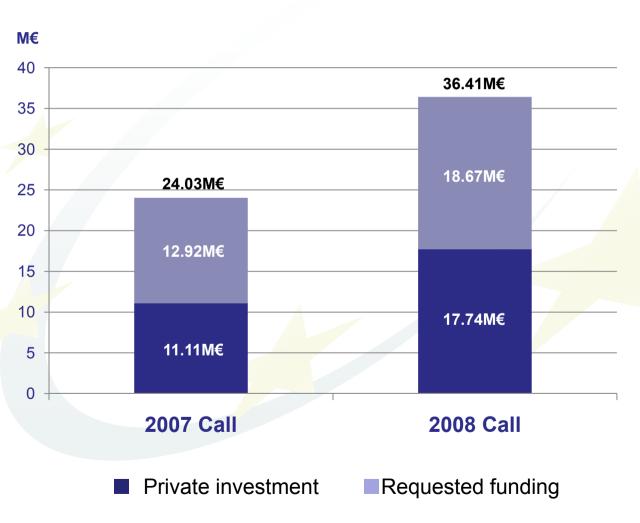
■ Nr. of SMEs in 1<sup>st</sup> stage

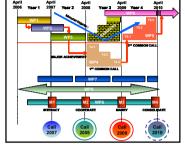
■ Nr. of SMEs in funded projects



#### **MANUNET Calls: investment**



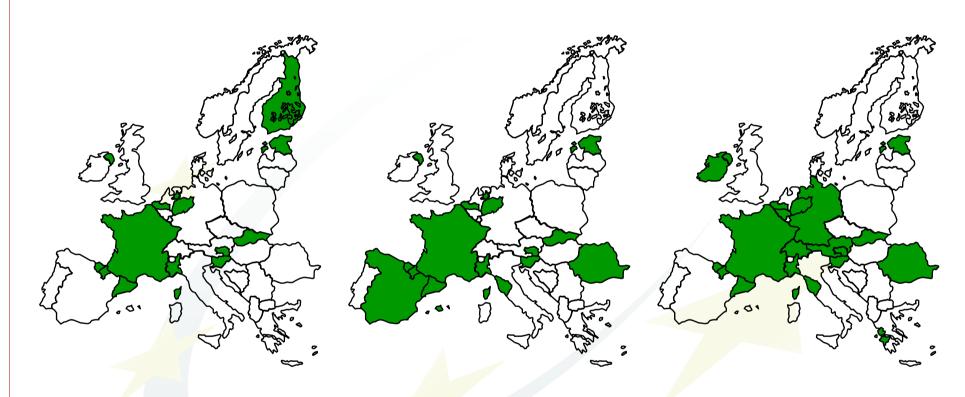






# **MANUNET Calls: expansion**





**2007 Call** 

Countries: 5 Regions: 9

2008 Call

Countries: 6 Regions: 10

**2009 Call** 

Countries: 9 Regions: 11







Thank you!!

